

# Designed with flexibility and productivity in mind

- Compact turntable with optional external drive axis
- Maximum material flexibility of the possible materials (including steel, stainless steel, aluminum, copper)

# **Key Features**

- High integration of the laser source into the FANUC® robot controller
- Electrically driven 2-station turntable with servo drive
- IPG® LightWeld laser system for welding and cleaning (3 variants of laser welding machines)
- Laser safety housing for category 4 lasers in accordance with DIN EN 60825-4
- Welding process with and without filler wire
- FlexLayout enables automated and manual welding and cleaning processes
- Complete system structure on one platform
- Optional additional rotary axes for synchronized robot movements and optimum welding results for even more flexibility





Easy transportation and installation (Plug & Play)

Highest security standards, accepted worldwide





#### CONFIGURATION

#### **ROBOT**

FANUC® AM 100iD (R1,636 mm/PL10 kg)

#### **LASER EQUIPMENT**

IPG® Laser-System LightWELD 1000 incl. Cobot Kit, hose package 5 m (standard)

Single-Mode / Functions: Welding / Power: 1,000 W / Materials: Steel, Aluminium/Filler wire: Yes

#### **PLATFORM AND ENCLOSURE**

Platform, accessories and installation material, safety fence (laserclass 4), incl. light barrier and external start, Euchner® CEM service door interlock

#### **POSITIONER - TURNTABLE**

Turntable SD2V-250 (ServoDrive) BasePlate (Side A/B)

Cabinet for saftey-components and I/O-Hardware (H×W 800×600 mm), program sequence and safety via robot control, external start button

#### COMMISSIONING

Commissioning and functional test before delivery

#### **OPTIONS**

#### **LASER EQUIPMENT**

- IPG® Laser-System LightWELD 1500 XC incl. Cobot Kit, hose package 5 m (standard) Multi-Mode / Functions: Welding & Cleaning /

Power: 1,500 W / Materials: Steel, Aluminium / Filler wire: Yes

- IPG® Laser-System LightWELD 1500 XR incl. Cobot Kit, hose package 5 m (standard)

Multi-Mode / Functions: Welding & Cleaning / Power: 1,500 W / Materials: Steel, Aluminium, Copper, Titanium, Nickel Alloy / Filler wire: Yes

#### **Additional Options:**

- Wire feeder incl. adapter
- Monitoring laser cell (1× videocam, 1× monitor 21")

#### **ARC-WELDING SENSORS**

- Servo-Robot Fuji-Cam 2.0

#### **TURNTABLE**

SD2V-225H/V (2×ext. Robot-Axis)

# **CONTROLS**

# Options Cabinet I:

- 16 digital Inputs for sensor detection
- 16 digital I/O and power supply for clamping fixtures
- PLC control with HMI:
  - · Siemens® PLC CPU 1512SP Failsafe with HMI TP700
  - · Rockwell® Allen-Bradley® PLC CPU 5069-L306ERMS3 with HMI TouchPanel 5310 7"
- Network of components via BUS System
- Remote-diagnostics VPN Router (Mbconnect816-Router)

### **OPERATOR AREA**

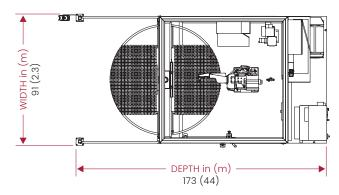
- Workplace lighting on the operator side
- Compressed air connection via quick release coupling at the operator's side

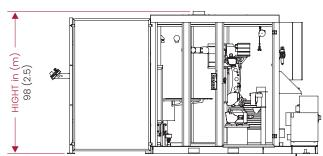
# CompactLine

# **LCM SD-250 LASER**


**Dual Station Turntable** 

Configuration Type: FANUC®/IPG®





#### **AVAILABLE FIXTURE MOUNTINGS**







# **COMPREHENSIVE PROJECT MANAGEMENT**

We not only offer cell solutions, but also comprehensive project management through to turnkey solutions. If required, we can provide you with training, process support, clamping fixtures and tooling.

## **DIMENSION**

Footprint (D/W/H) in (m)	Working Tool Envelope in (m)	Number of Work Zones	Weight Capacity per Side - dep. on the type of fixt. mounting -  Ibs (kg)	Positioner Rotation
173 (4.4) D / 91 (2.3) W / 98 (2.5) H	31 (0.8) × 20 (0.5)	2	Type 1: 551 (250) Type 2/3: 220 (100)	5

Please note: Subject to technical changes.



